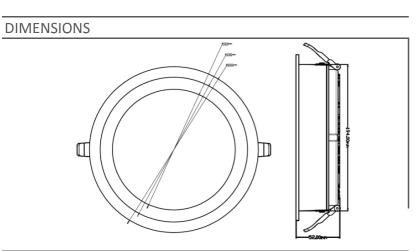
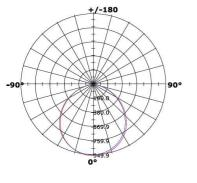
# LED RECESSED DOWNLIGHT

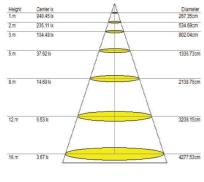
32W 200mm cut-out (8")





### LIGHT & LUX DISTRIBUTION CURVE





cd



## KEY DATA

Power	32W
IP Rating	IP20
Dimensions	φ220×52mm
Cut-out size	φ200mm
Luminous Flux	3100Lm
Colour Temperature	4000K/6500K
Warranty	One year

Model Number

# DL RD 32w

#### TECHNICAL SPECIFICATIONS

Input Voltage	100-240V AC
Power Factor	0.96
LED Type	SMD 2835
LED Luninous Flux	4032Lm
Luminous Efficacy	97Lm/W
LED Manufacturer	RUNLITE
LED Circuit Mode	(24)S*(7)P=(168)PCS
LED Board Base Type	1060
Driver Output	72VDC 400mA
Driver Specifications	Non-Isolated
Total Circuit Power (W)	32±2
Electrical Class	1
Colour Rendering	>80 CRI
Lamp Viewing Angle	120°
Supply Current	139mA
Operating Temp.	-15 to +50°C
Lifespan	30,000 hours
Fire Rating	V-0
Energy Efficiency Index (EEI)	0.16 (A+)
Diffuser Material	Polystyrene
Housing Material/Colour	Aluminium/White
Weight	918g

### PRODUCT FEATURES:

1. Using high lumen SMD light source

- 2.Using good reflectivity light, it is thinner and brighter, the light is more equally.
- 3.Low voltage & constant current driver, no glare, the light is soft.
- 4.Launch in 0.01sec, no flashing, no noise, no radiation and energy saving.
- 5. This product can show high brightness, without seeing the lamp itself.